EF115M

# Alligator Fastener Systems for Light-Duty Applications Alligator



# Welcome to Flexco

From product distribution centers to food processing plants, companies rely on Flexco for belt conveyor fasteners and maintenance solutions that help maximize uptime, productivity, and safety. We offer the most comprehensive selection of quality products in the industry. And we back customers with unsurpassed product and application support.







# The support you need, whenever and wherever you need it

Flexco products are only available through a select network of qualified belting and industrial supply distributors. This worldwide distributor network means we can back our customers with product and application support second to no one.

From fastener selection and installation to troubleshooting, each distributor is equipped and trained to respond to both your day-to-day and emergency needs. They carry comprehensive inventories of fastener products. Plus, they are experts in all facets of belt conveyor maintenance and support.

### www.flexco.com

For up-to-the-minute information on products, applications, and distributors — as well as late-breaking news and product bulletins — visit our Web site. You'll find links to:

- Products
- Specification Guidelines
- On-line Catalog
- Technical Support
- Application Stories
- Frequently Asked Questions (FAQs)
- Product Literature
- Global Sales & Distribution Facilities



You'll also find helpful links to industry trade show sites.

# Mechanical Fastener Solutions from Flexco

The most respected name in belt conveyor solutions is Flexco. And for a simple reason. Flexco products set the industry's highest standards for design, ease of installation, and reliability. Plus, knowledgeable advice and proven solutions help our customers keep conveyor efficiency high and operation costs low.

# Flexco fastener systems for light-duty applications



Alligator® Ready Set™ Staple Fastener System Pages 4-9



Alligator® Plastic Rivet Fastener System Pages 14-16



Alligator® Belt Lacing Fastener System Pages 10-13

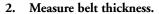


**Belt Maintenance Products** Pages 17-18

# How to specify the right Flexco fastener

#### 1. Determine belt tension.


Most conveyor belting has a mechanical fastener rating. Exercise care to ensure belting or fasteners are operated within the recommended range of their capabilities.



Choose a fastener size which corresponds to belt thickness in the skived area. Measure after any belt top cover has been removed.

- 3. Measure the diameter of the smallest pulley in your drive. Minimum pulley diameters for individual fasteners are noted in the specification charts for individual fasteners.
- 4. Choose the fastener size that is appropriate for your application.
  Use specifications for individual fastener sizes to guide your selection.









# Alligator® Ready Set™ Staple Fastener System

The Alligator® Ready Set™ Staple Fastener System, featuring one-piece fastener strips with pre-inserted staples, reduces installation time by eliminating the need to handle and load individual staples. The result is a strong splice that resists impact damage, as well as a smooth, unrippled joint that simplifies hinge pin insertion.

An extended plate design separates the point of staple penetration from the line of belt flexing. This eliminates splice fatigue that can often result from sawing action at the point of attachment.

Alligator Ready Set staple fasteners are furnished in strips with a bridge between each fastener plate, thus preventing individual parts from getting into conveyed product.



The Alligator® Ready Set<sup>\*\*\*</sup> Staple Fastener System is ideal for light- and medium-duty conveyor applications including:

- Package and baggage handling
- Cased goods
- Parts
- Food
- Agricultural products

# Easy installation. Long-lasting splice.

Simply fit the Ready Set fastener strip onto the belt ends and secure with the special installation tool for a strong, dependable splice. Designed for belts from 1,5 mm (1/16") to 6,4 mm (1/4"), Alligator Ready Set installation requires only a hammer and a lightweight installation tool that can be easily carried to and from the job site (installation tool described on page 8).



# How the Alligator® Ready Set™ Fastening System Works



Staples penetrate between carcass fibers without severing them. Staples are hammer-driven through the belt and then clinched crosswise to prevent belt tension from pulling against – and unclinching – the staples.



#### Alligator® Ready Set™ Staple Selection Guide

	_	g Tension		ickness		m Pulley	11 8			
Fastener Size	Ra	nge	Ra	nge	Dian	neter	Nylon Steel			eel
	kN/m	P.I.W.	mm	in.	mm	in.	mm	in.	mm	in.
RS62	17	100	1,5-3,2	1/16-1/8	50	2	2,0	.080	2,0	.080
RS125	28	160	3,2-4,8	1/8-3/16	75	3	3,6	.141	3,6	.141
RS187	35	200	4,8-6,4	3/16-1/4	100	4	5,2	.203	4,7	.187



No. RS62

- For belts 1,5 mm (1/16") to 3,2 mm (1/8") thick
- Operates on minimum pulley diameter of 50 mm (2")
- For use on belts with mechanical fastener ratings up to 17 kN/m (100 P.I.W.)
- Available in steel, Type 316 stainless steel, and Type 430 Magnetic Stainless
- Can be coupled with No. RS125 for belt ends of slightly different thickness, as long as the minimum pulley diameter for the RS125 is met, the RS62 hinge pin is used, and belt rating does not exceed 17 kN/m (100 P.I.W.)



No. RS125

- For belts 3,2 mm (1/8") to 4,8 mm (3/16") thick
- Operates on a minimum pulley diameter of 75 mm (3")
- For use on belts with mechanical fastener ratings up to 28 kN/m (160 P.I.W.)
- Available in steel, Type 316 stainless steel, Type 430 Magnetic Stainless, and MegAlloy®
- No. RS125 and RS187 can be joined using a No. RS125 hinge pin. Minimum pulley diameter for RS187 must be met and belt rating must not exceed 28 kN/m (160 P.I.W.)



No. RS187

- For belts 4,8 mm (3/16") to 6,4 mm (1/4") thick
- Operates on a minimum pulley diameter of 100 mm (4")
- For use on belts with mechanical fastener ratings up to 35 kN/m (200 P.I.W.)
- Available in steel, Type 316 stainless steel, and MegAlloy®



**Steel:** Standard fastener material is suitable for most applications. Plated for rust and corrosion resistance.

**Stainless Steel:** Type 316 provides extra resistance to abrasion, magnetic attraction, and corrosion from acids and chemicals. Also excellent for high-sanitary requirements.

MegAlloy®: Superior resistance to wear and abrasion, providing several times the service life of steel. Not recommended where subject to impact or corrosion.

# Alligator® Ready Set™ Staple Fastener System

### **Selection Charts**

#### Fasteners

Belt Width		Ordering	Number	Belt V	Vidth	Ordering Number			
mm	in.	With Nylon Covered Steel Cable Pins (NC)	With Steel Spring Wire Pins (SP)	mm	in.	With Stainless Spring Wire Pins (SS)	With Nylon Covered Stainless Cable Pins (NCS)		
RS62 Steel						RS62 Stainless (Type	316)		
300	12	RS62J12/300NC	RS62J12/300SP	300	12	RS62SJ12/300SS	RS62SJ12/300NCS		
400	16	RS62J16/400NC	•	400	16		,		
450	18	RS62J18/450NC	RS62J18/450SP	450	18	RS62SJ18/450SS	RS62SJ18/450NCS		
500	20	RS62J20/500NC	RS62J20/500SP	500	20	RS62SJ20/500SS			
600	24	RS62J24/600NC	RS62J24/600SP	600	24	RS62SJ24/600SS	RS62SJ24/600NCS		
750	30	RS62J30/750NC	RS62J30/750SP	750	30	RS62SJ30/750SS	RS62SJ30/750NCS		
900	36	RS62J36/900NC	RS62J36/900SP	900	36	RS62SJ36/900SS	RS62SJ36/900NCS		
1050	42	RS62J42NC	RS62J42SP	1050	42	RS62SJ42SS			
1200	48	RS62J48NC	RS62J48SP	1200	48	RS62SJ48SS	RS62SJ48NCS		
1500	60	RS62J60NC	RS62J60SP	1500	60	RS62SJ60SS	RS62SJ60NCS		
		RS125 Steel			•	RS125 Stainless (Typ	e 316)		
100	4	RS125J4NC*		100	4				
250	10	RS125J10NC		250	10		RS125SJ10NCS		
300	12	RS125J12/300NC		300	12	RS125SJ12/300SS	RS125SJ12/300NCS		
350	14	RS125J14NC		350	14	RS125SJ14SS	RS125SJ14NCS		
400	16	RS125J16/400NC	RS125J16/400SP	400	16	RS125SJ16/400SS	RS125SJ16/400NCS		
450	18	RS125J18/450NC	RS125J18/450SP	450	18	RS125SJ18/450SS	RS125SJ18/450NCS		
500	20	RS125J20/500NC	RS125J20/500SP	500	20	RS125SJ20/500SS	RS125SJ20/500NCS		
600	24	RS125J24/600NC	RS125J24/600SP	600	24	RS125SJ24/600SS	RS125SJ24/600NCS		
750	30	RS125J30/750NC	RS125J30/750SP	750	30	RS125SJ30/750SS	RS125SJ30/750NCS		
900	36	RS125J36/900NC	RS125J36/900SP	900	36	RS125SJ36/900SS	RS125SJ36/900NCS		
1050	42	RS125J42NC	RS125J42SP	1050	42	RS125SJ42SS	RS125SJ42NCS		
1200	48	RS125J48NC	RS125J48SP	1200	48	RS125SJ48SS	RS125SJ48NCS		
1500	60	RS125J60NC	RS125J60SP	1500	60	RS125SJ60SS	RS125SJ60NCS		
		RS187 Steel				RS187 Stainless (Typ	e 316)		
100	4	RS187J4NC*		100	4				
300	12	RS187J12/300NC		300	12		RS187SJ12/300NCS		
400	16	RS187J16/400NC		400	16	RS187SJ16/400SS	RS187SJ16/400NCS		
450	18	RS187J18/450NC	RS187J18/450SP	450	18	RS187SJ18/450SS	RS187SJ18/450NCS		
500	20	RS187J20/500NC	RS187J20/500SP	500	20	RS187SJ20/500SS	RS187SJ20/500NCS		
600	24	RS187J24/600NC	RS187J24/600SP	600	24	RS187SJ24/600SS	RS187SJ24/600NCS		
750	30	RS187J30/750NC	RS187J30/750SP	750	30	RS187SJ30/750SS	RS187SJ30/750NCS		
900	36	RS187J36/900NC	RS187J36/900SP	900	36	RS187SJ36/900SS	RS187SJ36/900NCS		
1050	42	RS187J42NC	RS187J42SP	1050	42	RS187SJ42SS	RS187SJ42NCS		
1200	48	RS187J48NC	RS187J48SP	1200	48	RS187SJ48SS	RS187SJ48NCS		
1500	60	RS187J60NC	RS187J60SP	1500	60	RS187SJ60SS			

<sup>\*10</sup> sets per box

# $MegAlloy^{\circ}$ Fasteners

Includes sixteen 150 mm (6") fastener strips with staples. Hinge pins not included.

Note: When ordering MegAlloy® fasteners or bulk ordering lacing with special staple lengths, you must use a green guide block (ST4-5, #50240) with your installation tool. When using loose staples, you can order a staple dispenser to speed up your installation of this product.

Ordering Number
125MA
187MA

# Hinge Pin Selection Chart

Wide selection makes it easy to match the correct hinge pin to the needs of your application.

Nylon Covered Steel Cable (NC): Nylon covering reduces corrosion and simplifies hinge pin insertion.

Nylon Covered Stainless Steel Cable (NCS): For greater corrosion resistance.

Steel Spring Wire (SP): For flat belt conveyors carrying abrasive or gritty materials.

Stainless Steel Spring Wire (SS): For use with stainless steel fasteners.

#### Hinge Pins (Extra)

For 62					For 62					
Coil L	ength	Ordering	Number	Belt V	Vidth	Ordering Number (I	Packages of 10 Pins)			
М	Foot	NC62 Nylon Covered Steel Cable	NCS62 Nylon Covered Stainless Cable	mm	in.	SP62 Steel Spring Wire Pins	SS62 300 Series Stainless Spring Wire Pins			
3	10	NC62-X	NCS62-X	300	12	SP62-12/300	SS62-12/300			
30	100	NC62-C	NCS62-C	400	16	SP62-16/400	SS62-16/400			
					18	SP62-18/450	SS62-18/450			
				500	20	SP62-20	SS62-20			
				600	24	SP62-24/600	SS62-24/600			
				750	30	SP62-30/750	SS62-30/750			
				900	36	SP62-36/900	SS62-36/900			
				1050	42	SP62-42	SS62-42			
				1200	48	SP62-48	SS62-48			
				1350	54	SP62-54	SS62-54			
				1500	60	SP62-60	SS62-60			
		For 125				For 125	•			
Coil L	ength	Ordering	Number	Belt V	Vidth	Ordering Number (I	Packages of 10 Pins)			
М	Foot	NC1 Nylon Covered Steel Cable	NCS1 Nylon Covered Stainless Cable	mm	in.	SP1 Steel Spring Wire Pins	SS1 300 Series Stainless Spring Wire Pins			
3	10	NC1-X	NCS1-X	400	16	SP1-16/400	SS1-16/400			
30	100	NC1-C	NCS1-C	450	18	SP1-18/450	SS1-18/450			
			I	500	20	SP1-20	SS1-20			
				600	24	SP1-24/600	SS1-24/600			
				750	30	SP1-30/750	SS1-30/750			
				900	36	SP1-36/900	SS1-36/900			
				1050	42	SP1-42	SS1-42			
				1200	48	SP1-48	SS1-48			
				1500	60	SP1-60	SS1-60			
		For 187				For 187				
Coil L	ength	Ordering	Number	Belt V	Vidth	Ordering Number (I	Packages of 10 Pins)			
М	Foot	NC187 Nylon Covered Steel Cable	NCS187 Nylon Covered Stainless Cable	mm	in.	SP2 Steel Spring Wire Pins	SS2 300 Series Stainless Spring Wire Pins			
3	10	NC187-X	NCS187-X	450	18	SP2-18/450	SS2-18/450			
30	30 100 NC187-C NCS187-C		500	20	SP2-20	SS2-20				
						SP2-24/600	SS2-24/600			
				750	30	SP2-30/750	SS2-30/750			
				900	36	SP2-36/900	SS2-36/900			
				1050	42	SP2-42	SS2-42			
				1200	48	SP2-48	SS2-48			
				1500	60	SP2-60	SS2-60			

# Alligator® Ready Set™ Staple Fastener System

# Installation Tools and Supplies

# Alligator® RSC187 Installation Tool


Holds fasteners securely in proper alignment and guides staples as they are driven. Installs two staples simultaneously for fast and simple splicing. Also provides a solid anvil surface for initial staple clinching.

The RSC187 comes complete with guide blocks and driver. Standard tool can be used to install all three fastener sizes. Also available in sizes to match a variety of belt widths. Wider tools are available for production lacing and fabrication shop requirements.

For sizes No. 62, No. 125, and No. 187

To Wid		Ordering Number		
mm	in.	rumber		
50	2	RSC187		
100	4	RSC187-4		
150	6	RSC187-6		
300	12	RSC187-12		
600	24	RSC187-24		





# Alligator® Ready Set™ Tool Kit

Everything needed to install Alligator® Ready Set™ Fastener Systems, in a lightweight, easy-to-carry toolbox. Includes the RSC187 installation tool, staple set plate, hand skiver, belt nippers, and 0,45 kg (1 lb.) hammer.

Description	Ordering Number		
150mm (6") Installation Kit	RSTK4-6		
300mm (12") Installation Kit	RSTK4-12		



# Staple Setting Plate

Use the Alligator® staple setting plate to achieve a smooth, finished splice. Heat-treated steel plate puts the finishing "set" on staples. Features countersunk bolt holes for easy mounting.

O	rdering Number
	ST-28



# Alligator® Hinge Pin Cutter

Cuts bulk hinge pin cable quickly and easily. Provides a clean cut with no frayed ends.

Ordering Number
APC-1



# Hinge Pin Retaining Washers

Retaining washers prevent migration of nylon-covered cable hinge pins. Check hinge pins frequently during the first few hours of operation to determine whether migration is a problem in your application.

For Fastener Number	Ordering Number				
62	62-RET-50				
125	125-RET-50				
187	187-RET-50				



# Hinge Pin Bender

For use with steel spring wire pin, bends hinge pin end to prevent pin migration.

Ordering Number	
PB1	



# Rough-Top Belt Skiver

Durable, hand-operated tool for quick and clean removal of rough top from light- and medium-duty conveyor belting. Permits lower fastener installation to minimize splice profile.

Ordering Number	
RTBS	Ī



# Ready Set™ Staple Guide Blocks

It is easy to convert the standard C187 Alligator® staple installation tool to Alligator Ready Set™ staples. Simply replace standard guide blocks with the ST5-5 staple guide block(s).

Includes cam lever spring

Ordering Number

ST5-5



# Alligator® Belt Lacing Fastener System

For easy, economical installation and an exceptionally smooth joint, choose the Alligator® Belt Lacing Fastener System. Steel or stainless steel lacing is available in continuous lengths to fit any belt width.

One-piece design provides uniform tension across the full belt width. Also helps ensure that no loose pieces work themselves out of the belt and into conveyed product.



# Easy to install

Alligator Belt Lacing installation requires no special tools, only a hammer.

Note: Alligator Belt Lacing machines are also available for production splicing. Contact Flexco for additional information.



# A size to match every application

Designed for belts from 0,8 mm (1/32") to 12,5 mm (1/2"), Alligator Belt Lacing can operate over pulleys as small as 25 mm (1") in diameter, or on belts with mechanical fastener ratings to 35 kN/m (200 P.I.W.).



# How the Alligator® Lacing Fastener System Works



Alligator® Lacing teeth enter parallel to the length of the belt and embed clear through the belt carcass. The design of the teeth ensures that once they are driven into the belt, the vital longitudinal carcass fibers are not severed.

The connecting bar and one continuous-piece design provides a strong, vise-like hold on the belt and evenly distributes belt tension across the entire belt width. The one-piece fastener strip ensures that no loose pieces will work out of the belt and into conveyed product. The straight splice obtained with a continuous strip of lacing also helps with hinge pin insertion.

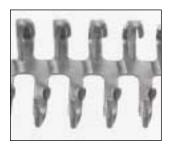
#### Alligator® Lacing Selection Chart

_		_								
Lacing Size	For Belts with Mechanical Fastener Ratings up to:		Belt Thick	ness Range	Recommended Minimum Pulley Diameter		Approximate Corrugated Hinge Pin Diameter			
	kN/m	P.I.W.	mm	in.	mm	in.	mm	in.		
00	4,3	25	Up thru 1,6	Up thru 1/16	25	1	1,2	3/64		
1	7,8	45	1,6-2,4	1/16-3/32	38	1-1/2	1,6	1/16		
7	8,7	50	2,4-3,6	3/32-9/64	51	2	1,6	1/16		
15	11,4	65	3,2-4,0	1/8-5/32	64	2-1/2	2,4	3/32		
20	16,6	95	4,0-4,8	5/32-3/16	76	3	2,8	7/64		
25	17,5	100	4,8-5,6	3/16-7/32	102	4	3,2	1/8		
27	17,5	100	5,6-7,1	7/32-9/32	127	5	3,2	1/8		
35	26	150	7,1-7,9	9/32-5/16	178	7	3,6	9/64		
45	28	165	7,9-9,5	5/16-3/8	229	9	4,8	3/16		
55	30	175	9,5-11,1	3/8-7/16	305	12	5,2	13/64		
65	35	200	11,1-12,7	7/16-1/2	356	14	5,2	13/64		

Alligator® Belt Lacing is available for both conveyor belts and transmission belts. Both types are available in steel or Type 316 stainless steel.


**Steel:** Standard fastener material is suitable for most applications. 00, 1, and 7 lacing is plated for rust and corrosion resistance.

**Stainless Steel:** Type 316 provides extra resistance to abrasion, magnetic attraction, and corrosion from acids and chemicals. Also excellent for high-sanitary requirements.




Conveyor belt lacing:

Features a "radius check" reference point to aid in trimming strips for narrower belt widths. Ideal for belts from 300 mm (12") to 1500 mm (60") wide, and from 0,8 mm (1/32") to 13 mm (1/2") thick.




Transmission belt lacing:

For flat power transmission belts up to 300 mm (12") wide. Lacing is scored, so it can break away to fit belts narrower than packaged size.



Smallest Size #00 Alligator® Lacing



Largest Size #65 Alligator® Lacing

# Alligator® Belt Lacing Fastener System

### **Selection Charts**

# Conveyor Belt Lacing Cartons

Carton includes everything needed for four complete joints: four sets (joints) of lacing, four corrugated hinge pins, and one installation gauge pin with clips.



#### Fasteners

Steel Lacing with Steel Corrugated Hinge Pins

Belt '	Width		Ordering Number									
mm	in.	00	1A	7	15	20	25	27	35	45	55	65
300	12	00-12	1A-12	7-12	15-12	20-12	25-12	27-12	35-12	45-12	55-12	65-12
350	14	00-14	1A-14	7-14	15-14	20-14	25-14	27-14	35-14	45-14	55-14	
400	16	00-16	1A-16	7-16	15-16	20-16	25-16	27-16	35-16	45-16	55-16	
450	18	00-18	1A-18	7-18	15-18	20-18	25-18	27-18	35-18	45-18	55-18	65-18
500	20	00-20	1A-20	7-20	15-20	20-20	25-20	27-20	35-20	45-20	55-20	
550	22	00-22	1A-22	7-22	15-22	20-22	25-22	27-22				
600	24	00-24	1A-24	7-24	15-24	20-24	25-24	27-24	35-24	45-24	55-24	65-24
650	26			7-26	15-26		25-26	27-26				
700	28			7-28	15-28	20-28	25-28	27-28				
750	30	00-30	1A-30	7-30	15-30	20-30	25-30	27-30	35-30	45-30	55-30	65-30
800	32			7-32	15-32	20-32		27-32				
900	36	00-36	1A-36	7-36	15-36	20-36	25-36	27-36	35-36	45-36	55-36	65-36
1050	42	00-42	1A-42	7-42	15-42	20-42	25-42	27-42	35-42	45-42	55-42	
1200	48	00-48	1A-48	7-48	15-48	20-48	25-48	27-48	35-48	45-48	55-48	65-48
1350	54						25-54	27-54	35-54			
1500	60	00-60	1A-60	7-60	15-60	20-60	25-60	27-60	35-60	45-60	55-60	65-60

Any lengths over 1500 mm (60") are sold by the set

#### Fasteners

316 Stainless Lacing with 300 Series Stainless Corrugated Hinge Pins

Belt V	Width		Ordering Number								
mm	in.	00S	1S	7 <b>S</b>	15S	208	25S	27S	35S	45S	55S
300	12	00S-12	1S-12	7S-12	15S-12	20S-12	25S-12	27S-12	35S-12	45S-12	
350	14	00S-14	1S-14	7S-14	15S-14	20S-14	25S-14	27S-14	35S-14		
400	16	00S-16	1S-16	7S-16	15S-16	20S-16	25S-16	27S-16	35S-16		
450	18	00S-18	1S-18	7S-18	15S-18	20S-18	25S-18	27S-18	35S-18	45S-18	55S-18
500	20	00S-20	1S-20	7S-20	15S-20	20S-20	25S-20	27S-20	35S-20		
600	24	00S-24	1S-24	7S-24	15S-24	20S-24	25S-24	27S-24	35S-24	45S-24	55S-24
700	28			7S-28	15S-28						
750	30	00S-30	1S-30	7S-30	15S-30	20S-30	25S-30	27S-30	35S-30	45S-30	55S-30
900	36	00S-36	1S-36	7S-36	15S-36	20S-36	25S-36	27S-36	35S-36	45S-36	55S-36
1050	42	00S-42	1S-42	7S-42	15S-42	20S-42	25S-42	27S-42		45S-42	
1200	48	00S-48	1S-48	7S-48	15S-48	20S-48	25S-48	27S-48	35S-48	45S-48	55S-48
1350	54		1S-54								
1500	60	00S-60	1S-60	7S-60	15S-60	20S-60	25S-60	27S-60	35S-60		

### Extra Hinge Pins

Steel (H) Corrugated Hinge Pins Packages of 10 pins

	elt dth	Ordering Number for Fastener Number:							
mm	in.	00	1 or 7	15	20	25 or 27	35	45	55 or 65
150	6	00H6	1&7H6						
300	12	00H12	1&7H12	15H12	20H12	25&27H12	35H12	45H12	
450	18	00H18	1&7H18	15H18	20H18	25&27H18	35H18		
600	24	00H24	1&7H24	15H24	20H24	25&27H24	35H24	45H24	55&65H24
750	30	00H30	1&7H30	15H30	20H30	25&27H30	35H30		
900	36	00H36	1&7H36	15H36	20H36	25&27H36	35H36	45H36	55&65H36
1200	48	00H48	1&7H48	15H48	20H48	25&27H48	35H48	45H48	55&65H48
1500	60	00H60	1&7H60	15H60	20H60	25&27H60	35H60	45H60	55&65H60

#### Stainless (SH) Corrugated Hinge Pins - 300 Series Packages of 10 pins

_	elt dth	Ordering Number for Fastener Number:							
mm	in.	00	1 or 7	15	20	25 or 27	35	45	
300	12		1&7SH12			25&27SH12	35SH12		
450	18		1&7SH18	15SH18		25&27SH18			
600	24	00SH24	1&7SH24	15SH24	20SH24	25&27SH24	35SH24		
750	30		1&7SH30	15SH30	20SH30	25&27SH30	35SH30		
900	36	00SH36	1&7SH36	15SH36	20SH36	25&27SH36	35SH36	45SH36	
1200	48	00SH48	1&7SH48	15SH48	20SH48	25&27SH48	35SH48	45SH48	
1500	60	00SH60	1&7SH60	15SH60		25&27SH60			

# Transmission Belt Lacing

Each box contains fastener sets indicated in the chart below, a steel rocker hinge pin, and one gauge pin.

Fasteners
300 mm (12") strip lengths

Steel		Stainless (Typ	pe 316)
Ordering Number	Sets/ Box	Ordering Number	Sets/ Box
00*	6	00S*	6
1A*	6	1AS*	6
7*	6	7S*	6
15	4	158	4
20	4	20S	4
25D	4	25DS	4
25G	8		
27K	4	27KS	4
27L	8		
35N	4	35NS	4
45U	4	45US	4
55W	4	55WS	4
65X	4		

<sup>\*150</sup> mm (6") strip lengths with corrugated hinge pins

### Rocker Hinge Pins

Orderi	ng Number
Steel (RH)	Stainless (SRH)
15RH12	
20RH12	20SRH12
	25SRH12
27RH12	
35RH12	
45RH12	
55&65RH12	

#### H - Corrugated:

Furnished with all cartons of standard conveyor belt lacing. Available in steel (H) or stainless steel (SH). Additional hinge pin material (nylon-covered steel cable and nylon-covered stainless steel cable) is available in bulk for use with conveyor belt lacing. See page 7 for ordering information.

H – Corrugated




#### RH - Rocker:

Two-piece pin provides rocking action to reduce wear and friction on loops and lacing. Furnished with transmission belt lacing sizes 15 through 65. Available in steel (RH) or stainless steel (SRH). Corrugated pins are furnished with the three smallest transmission sizes.

RH – Rocker

# Alligator® Plastic Rivet Fastener System

For applications where metal belt fasteners can't be used, the Alligator® Plastic Rivet Fastener System is a long-lasting, easy-to-install solution for light-duty applications. Our sturdy non-metallic fastener is also a low-cost alternative to the time and expense associated with vulcanization.



# Low-profile design


Fastener plate leading edges are beveled to ensure a smooth, low-profile splice. Design permits use on applications with minimum pulley diameters as small as 38 mm (1-1/2") and on belts 0,8 mm to 3,2 mm (1/32" to 1/8") thick.



### Easy to maintain

The one-piece, cover-mounted fastener features an integrated design with rivets molded right into the fastener top plate. Fast belt replacement means reduced downtime and increased productivity. Plus, the smooth, flat surface is easy to clean.





### Countersunk Rivets

Once set, rivets are countersunk into pre-formed pockets to prevent wear or damage from idlers, pulleys, or slider beds. Beveled leading edges help prevent hang-up and interference with cleaners, plows, or diverters.

# Choice of materials

Choose the material that matches your application. UV-resistant black delivers extended life in outdoor applications. FDA-accepted white plastic is suitable for food and pharmaceutical processing applications, and resists weak acids, alkali, hydrocarbons, ester solvents, and alcohols. Both materials can be used in applications from -29°C to 82°C (-20°F to 180°F).



#### Alligator® Plastic Rivet Fasteners Selection Chart

Fastener Size	For Belts with Fastener Ra			nickness nge	Recommended Minimum Pulley Diameter		Approximate Hinge Pin Diameter	
Size	kN/m	P.I.W.	mm	in.	mm	in.	mm	in.
APF100	7	40	Up thru 2,4	Up thru 3/32	38	1-1/2	2,5	.096
APF150	11	65	1,6-3,2	1/16-1/8	75	3	3,5	.136

# $\label{Fasteners} Fasteners \\ \mbox{Includes fasteners and hinge pin to make one splice}$

		0 1	1		
Belt Width mm in.		Description	Ordering Number		
		100			
		100			
600	24	White	APF100W-50		
1200	48	White	APF100W-100		
600	24	Black	APF100B-50		
1200	48	Black	APF100B-100		
		150			
600	24	White	APF150W-50		
1200	48	White	APF150W-100		
600	24	Black	APF150B-50		
1200	48	Black	APF150B-100		

# Bulk Fasteners Re-closeable plastic pail contains 500 fasteners – no hinge pins

Description	Ordering Number
White	APF100W-500
Black	APF100B-500
White	APF150W-500
Black	APF150B-500

#### Hinge Pins

Fastener	Len	gth	Ordering
Size	Meter	Foot	Number
APF100	3	10	NL250-X
APF100	30	100	NL250-C
APF150	3	10	NL350-X
APF150	30	100	NL350-C

# Plastic Rivet Lube

Specially formulated to enhance free rivet rotation and reduce component wear.

Ordering Number
PRL4



# Alligator® Plastic Rivet Fastener System

### **Installation Tools**

# Alligator® Spin-Set™ Installation Tool

Portable tool simplifies plastic rivet installation anywhere in your facility. Weighs only 14 kg (30 lbs.), aligns fasteners automatically, and holds them firmly in place while rivet heads are spin set into countersunk pockets.

Does not include comb assembly, templet, belt punch, curling bit or plastic rivet lube. Purchase separately.

Voltage	Ordering Number
110V	MDT-1
220V-50 cycle	MDT220-1



# Comb Assembly

Comb Assembly accommodates both fastener sizes and comes with a gauge pin.

Len	gth	Ordering
mm	in.	Number
300	12	PCA7-300
600	24	PCA7-600

# Templets

Easy-to-use templets ensure precise hole locations, as well as correct fastener reachback and alignment.

For APF100 Fasteners			For APF150 Fasteners		
Len	Length Ordering Length		gth	Ordering	
mm	in.	Number	mm	in.	Number
300	12	100T-300	300	12	150T-300
600	24	100T-600	600	24	150T-600
900	36	100T-900	900	36	150T-900
1200	48	100T-1200	1200	48	150T-1200

### Belt Punch

Specially designed to drill precisely-sized holes without tearing or burning the belt. Slugs eject automatically to the side.

Fastener Size	Ordering Number	
APF100	A100P	
APF150	A150P	



# Curling Bit

Heats, compresses and molds plate stud into a properly curved rivet to optimize holding ability.

Fastener Size	Ordering Number
APF100	S100B
APF150	S150B



# **Belt Maintenance Products**

# Clipper® 845LD Belt Cutter

For straight, clean, and safe cuts on belts up to 12 mm (1/2") thick. The shielded, double-edged safety blade can be chain-driven from either end of the cutter. Removable clamp bars hold belts securely. Can be hinged and lifted from either end to simplify routine operation and maintenance.

Belt Widths up to:		Description	Ordering Number
mm	in.		Number
900	36	36" Belt Cutter	845836LD
1200	48	48" Belt Cutter	845848LD
1500	60	60" Belt Cutter	845860LD
1800	72	72" Belt Cutter	845872LD
Replacement Parts			
Wrench Assembly (handle)			820/840WA
Cutter Blade Kit			845-CBK
Optional Squaring Device			840SD



# Alligator® 300 Series Belt Cutter

For belts of any width up to 28 mm (1-1/8") thick, the Alligator® 300 Series belt cutter delivers clean, straight cuts quickly and safely. The double-edged blade cuts in either direction. An extra-long blade can also be special ordered for belts up to 39 mm (1-9/16") thick.


Belt Width		Ordering Number	
mm	in.	Number	
300	12	300312	
450	18	300318	
600	24	300324	
750	30	300330	
900	36	300336	
1050	42	300342	
1200	48	300348	
1500	60	300360	



# Far-Pul® Light-Duty Belt Clamps

Specially designed steel clamps draw both belt ends together and hold them in perfect alignment to simplify splicing. Each rod accommodates up to 550 mm (22") of adjustment. Can be easily operated by one person. For belts under 30 m (100 ft.) on center.

Be Wie	Ordering Number		
mm in.		Number	
Up to 400	Up to 16	LS1	
450-600	18-24	LS2	
750-900	30-36	LS2-1/2	



# Belt Maintenance Products

### Flexco® Belt Groover

Easily cuts groove into the belt surface allowing leading edge of the belt splice to "nest" below the belt surface for reduced splice profile. Can also cut a series of grooves to countersink entire splices. Ordering Number FBG1



### Card Cutter

Heavy-duty utility knife with easy-grip handle.

Ordering Number GC-1



# Rough-Top Belt Skiver

Durable, hand-operated tool for quick and clean removal of rough top from light- and medium-duty conveyor belting. Permits lower fastener installation to minimize splice profile. Ordering Number
RTBS



# Alligator® Hinge Pin Cutter

Cuts bulk hinge pin cable quickly and easily. Provides a clean cut with no frayed ends.

Ordering Number

APC-1



# Belt Nippers

Simple tool notches belt ends to eliminate fraying and avoid splice hang-up.

Ordering Number
BN-1



### Belt Grinder

The quick, clean way to countersink Alligator® lacing and staple fasteners. Requires only a 10 mm (3/8") electric or pneumatic drill (2,500 rpm). Cuts the belt instead of burning it, so gummy residue is eliminated.

Ordering Number



# More Light-Duty Solutions from Flexco

# The Wire Hook System

Double staggered grip pattern gives wire hooks substantial holding power without degrading the belt carcass integrity. Choose from a wide selection of wire diameters, leg and point lengths, strip lengths, and styles. For a complete Wire Hook catalog, contact your local distributor, Flexco Customer Service, or log on to www.flexco.com.



### Unibar® Fasteners

Wire hooks are welded to a common bar and feature our patented Safety Strip which covers hook point to protect user's fingers. Holds hook legs parallel to ease the "meshing" of belt ends and simplify hinge pin insertion.



### Carded Hooks

Individual hooks secured on carding paper for easier handling. Works with any application, including bias splices and troughed belt applications.



# ClipMark™ Series Fasteners

Designed for mono/multifilament conveyor belting and filter media up to 4 mm (5/32") thick, and for pulleys as small as 24 mm (15/16"). High width-to-height ratio gives ClipMark™ superior mass and strength for increased reliability.



# Other Flexco Conveyor Solutions



Flexco® Heavy-Duty Fastener Systems: Hinged and solid plate fasteners for applications up to 263 kN/m (1500 P.I.W.).



**Tatch-A-Cleat® Belt Cleats:**Easy to install. Choice of specialized compounds make them ideal for wide

variety of applications.



**Belt Cleaning Products:** Complete selection of cleaning solutions includes pre-cleaners, secondary cleaners, and belt plows.



Flex-Lag® Pulley Lagging: Minimize belt slippage with applicationmatched styles, including conventional rubber and long-wearing ceramic lagging.



Companies that rely on conveyors also rely on Flexco for belt conveyor maintenance solutions that help maximize uptime, productivity, and safety. We offer the most comprehensive selection of quality products in the industry.

And we back customers with product and application support second to no one.

For more information, visit our

Web site at www.flexco.com.

Or contact us at +1-630-971-0150,

or via fax at +1-630-971-1180.



Flexible Steel Lacing Company
2525 Wisconsin Avenue
Downers Grove, IL 60515-4200 U.S.A.
Telephone: +1-630-971-0150
Fax: +1-630-971-1180
E-mail: advertising@flexco.com
Visit our Web site at: www.flexco.com

Australia: 61-2-9680-3322 • England: 44-1457-891000 • Germany: 49-7428-9406-0 • Mexico: 52-5-674-5326 New Zealand: 64-9-415-4488 • Republic of South Africa: 27-11-974-2771

